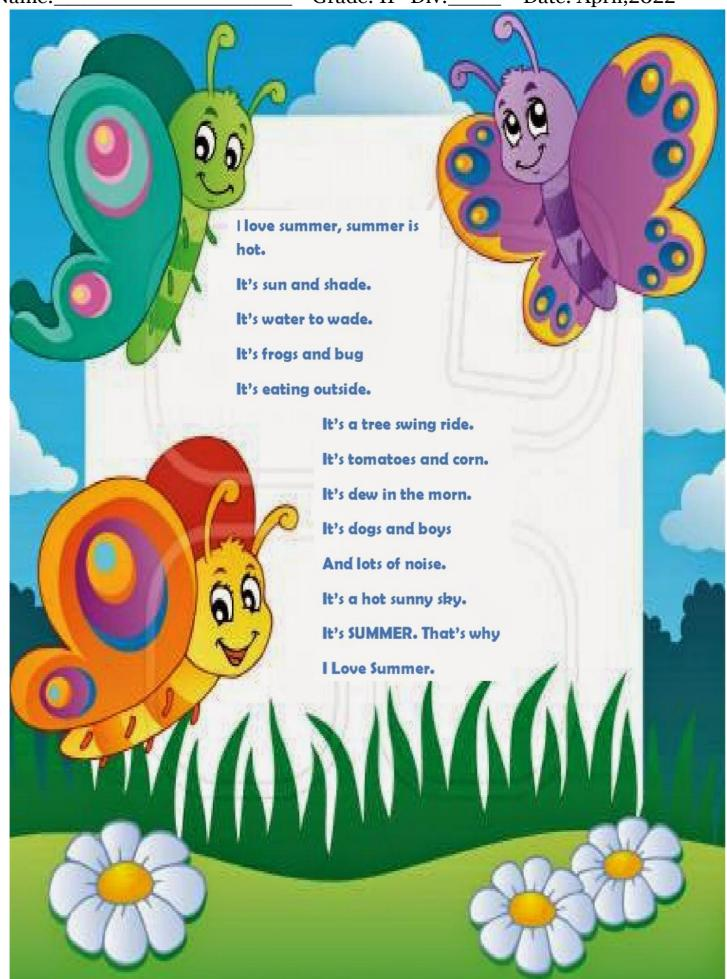


DATTA MEGHE WORLD ACADEMY SECTOR 16, AIROLI, NAVI MUMBAI 400708 SUMMER HOLIDAY HOMEWORK

Name:_____ Grade: II Div:____ Date: April,2022



ENGLISH

1. Reading Activity

Read books and make summer time a memorable and an enjoyable one. So go ahead and pick up any two books from the list given below.



- Treasure Planet
- ❖ A Wrinkle In time By Madeleine Leangle
- If you decide to go to the moon
- Planet Kindergarten
- Star Stuff By Stephanie Roth Scission
- Cosmic Monsters

In case you do not find the mentioned books, kindly download through e-books or else you can pick some other book related to the theme.

Write the following information on an A4 size sheet and keep the sheet in your English holiday homework folder:-


- > title of the book
- names of the main characters of the story a few sentences about why you enjoyed reading the story
- draw and colour two to three pictures related to the story.
- > make a bookmark either drawing the favourite character or writing a quotation from the book. Decorate and get it laminated.
- 2. Vocabulary usually evolves as our reading grows and serves as a fundamental tool for communication. Let us acquire new words.
- Children will have to make their own dictionary.

They will write down new words using their own names alphabets, example PRIYA . P- pet meaning an animal or bird you keep in your home. Same for other letters. (ATLEAST MAKE 5 WORDS WITH 1 APLHABET)

Instructions for creating dictionary

Things you'll need:

- Scrapbook or homemade booklet
- · Pencil colours, crayons, markers etc.
- Scissors
- · Glue



- 1. Take a scrap book to make your dictionary. Try to get paper that will hold up to drawing, pictures and pasting.
- 2. Decide whether you want to draw or paste pictures.
- 3. Choose words that are commonly used and that will be easy to draw or find pictures to represent.
- 4. Begin drawing or cutting out pictures that correspond to the words you have chosen. One page can be used for one letter and it corresponding words and their pictures.
- 5. Help the children find suitable pictures. Allow children to draw and the one, who are not confident in their art skills, can find and cut out pictures from magazines.
- 6. Do not forget to write the meaning of the words chosen so that it can benefit the other students too in building their vocabulary.
- · Make your cover page interesting. Enjoy the fun!
- Q3. Imagine that you get a chance to spend a day on Planet Mars, the red planet with your friends. What will be your preparation and how do you plan to celebrate this wonderful day. Jot down five lines about it and make it more interesting by using pictures on a A-3 size sheet.

MY JOURNEY TO MARS

EVS

ACTIVITY 1

Let us all make colourful and beautiful flash cards according to our

AQUA HOUSE (BLUE)- Types of families and My school

CORAL HOUSE (RED)- Internal body organs and Means of Transport.

AMBER HOUSE (YELLOW) - Healthy food and People who help us.

JADE HOUSE (GREEN)- Traffic signals and Neighbourhood.

AQUA HOUSE (BLUE)- Types of plants and Aquatic animals.

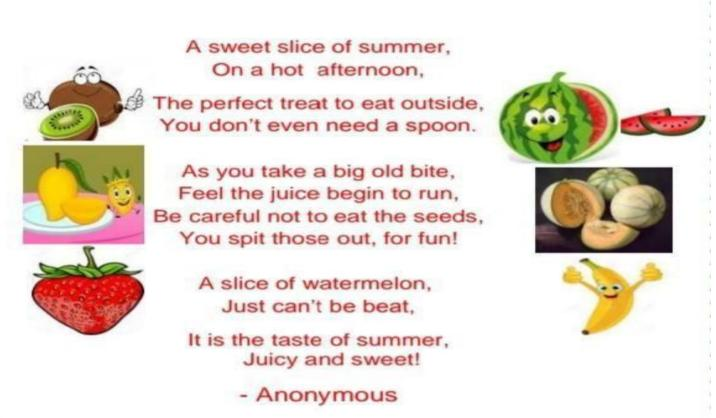
CORAL HOUSE (RED)- Festivals and Types of animals.

AMBER HOUSE (YELLOW) - Seasons and Festivals.

JADE HOUSE (GREEN)- Solar system

SIZE OF EACH FLASH CARD SHOULD BE 10 "X 10". COVER YOUR EACH FLASH CARD WITH CELLOPHIN PAPER / PLASTIC SHEET.

EVS ACTIVITY 2



Different fruits are available in different seasons .so let's enjoyall the seasonal fruits available in the market during this summer break, like watermelon, mango, etc and learn something interesting about these seeds. Pen down your observations in the observation table given below. Don't throwthe seeds we will do something creative with these seeds afterthis activity!

INSTRUCTIONS: Make the observation table on the A4 size sheet.

	Observation Table			
Name of the fruit	Number of seeds	Description of seed (size colour, shape, thickness		
	We will be a second of the sec	<u></u>		


EVS ACTIVITY 3

You must have observed in the previous activity that different fruits have seeds of different sizes and shapes. Now we have an interesting craft activity for you using the seeds you have saved.

Use your creativity to make different things with these seeds. You can use sketch pens, paints, glitters etc to decorate.

Dry the seeds of the fruits you have eaten by keeping them open in a plate for few days.

Some ideas are given below for your reference.





Mathematics Activity 1

Select any two topics from below and make a creative model or toy using your imagination. Few examples are given for students reference.

- 1)Place value
- 2) Addition and Subtraction
- 3) Multiplication & Division
- 4)Measurement
- 5)Money
- 6)Shapes



MARATHI

Students need to prepare the golden words hanging using 3 different languages (English, Marathi, Odisha)

Example .. Thank you धन्यवाद (Marathi) Dhanyabado शत्रीवीप् (Odisha)

HINDI

अपने मन पसंद जानवर का मुखौटा (Face Mask) बनाइए और उसके बारे में पाँच वाक्य लिखिए। (Write in Hindi Notebook)


MASTI MAI LIKHO

(Students need to write the following in your old rough notebook or any of the rough book)

English – Daily write any one paragraph from your favorite book or you can

even write small article from newspaper.

Maths – Write down the times table from the given format (1 to 12) and the number names from 101 to 1000 (Daily 100 number names example 101-200)



Hindi – Students need to write swar, vyanjan and barakhadi.



ART AND CRAFT (FUN WITH COLOURS)



Create your own certificate or badge of appreciation for your mother to make her feel special on MOTHER'S DAY



MY FATHER MY HERO

* Create a beautiful greeting card for your father on the occasion of FATHER'S DAY (Use your own creativity and imagination)





START TODAY SAVE TOMORROW

Plant a sapling in your surrounding or in your house along with your parents and take care of it

everyday.



Note: Students need to take photos while performing the above activities and need to upload the same in the classroom.

